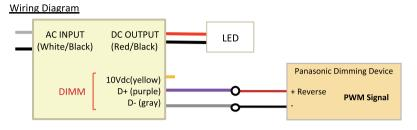
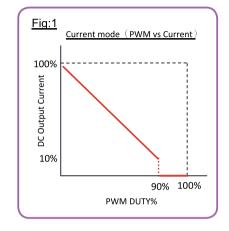
## **Dimming Instruction-C**

For Model: LF1048 (53W), LF1075 (75W) only Constant Current Model p.s. As for the detail specifications, please refer to the data sheet of the series.

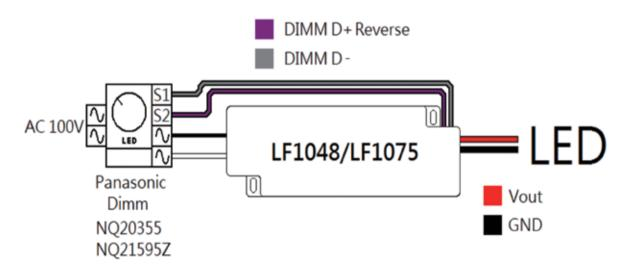
## PWM Dimming Mode -Reverse Dimming



PWM vs Current	0% ~ 90%		DC Output : 100%~10%		
Value(Fig : 1)	> 90%		DC Output : 0%		
Sink Current			Typical 0.1mA		
		min.		Ty.	max
High Signal Level				10V	15V
Low Signal Level				0V	
PWM Signal frequency		200Hz			5,000Hz
Dimmable Duty %		100%			0%



## Wiring Diagram



## ☐ Multiple Models by Dimming Control

• Max. 20PCS

